



HIGH TABLE WITH PLANTER.

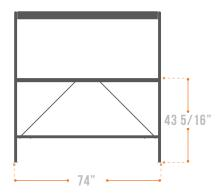


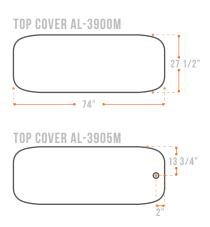













DIMENSIONS IN INCHES





PLANTER

Made of 20 gauge bent sheet metal.

LIGHTING FIXTURE

It has internal wiring in an "A" leg for the installation of 3 luminaires in a planter.

LPAP COVER

Cover made from independent 19mm thick chipboard. Cover with high pressure plastic laminate coating on the main face and low pressure plastic laminate on the back face, with 2mm thick polyvinyl edges.

Preparation for connectivity accessory and electrical contact under the cover for connection, 60 mm diameter, exclusive for AL-3905M.

FRAME

11/2" round tubular "A" type legs, 16 gauge, with preparation for levelers at the ends, 14 gauge bent sheet metal crossbars and 1/2" round tube braces. 18, With baked electrostatic epoxy paint finish.

NOTES

*All joints are welded using slag-free microwire type welding. *Warning, planter for artificial plants only.



Dimensions			Cubic capacity		\	
	cm	in	capacity		Weight	
Н	25.5	10.04	m3	ft3	kg	lb
W	198.1	78.00	0.39	13.78		
L	77.6	30.55		l		l



